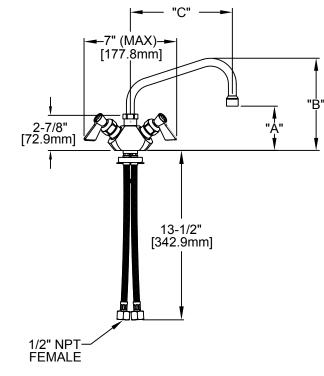
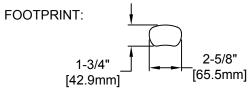
JOB NAME:

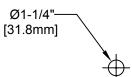
QUANTITY: ITEM NO.:





MODEL	DIM "A"	DIM "B"	DIM "C"
3110	3"	6-5/8"	6"
	[76.2mm]	[168.3mm]	[152.4mm]
3111	3-1/4"	7-1/8"	8"
	[82.6mm]	[181.0mm]	[203.2mm]
3112	3-7/8"	7-5/8"'	10"
	[98.4mm]	[193.7mm]	[254.0mm]
3113	4-1/2"	8-1/8"	12"
	[114.3mm]	[206.4mm]	[304.8mm]
3114	5-1/8"	9"	14"
	[130.2mm]	[228.6mm]	[355.6mm]
3118	5-7/8"	9-5/8"	16"
	[149.2mm]	[244.5mm]	[406.4mm]

## ROUGH-IN:



SPECIAL CONFIGURATION (CHECK BASE MODEL AND OPTIONS) MODEL:

□ 3110 W/6" SWING SPOUT □ 3111 W/8" SWING SPOUT □ 3112 W/ 10" SWING SPOUT W/ 12" SWING SPOUT □ 3113 □ 3114 W/ 14" SWING SPOUT □ 3118 W/ 16" SWING SPOUT

**OPTIONS OR MODIFICATIONS:** 

- □ SUPPLY LINES (24" OR 36") CIRCLE LENGTH
- □ DJ SUB-ASSY (7-1/4" OR 13") CIRCLE LENGTH
- □ VANDAL RESISTANT KIT
- ☐ HANDLES (CROSS OR WRIST) CIRCLE STYLE
- □ OTHER

## **FEATURES:**

- \* SINGLE DECK DUAL CONTROL
- \* SWIVELING SEAT DISKS
- \* HOT SIDE STEM RIGHT HAND
- \* COLD SIDE STEM LEFT HAND
- \* STAINLESS STEEL SEATS
- \* STAINLESS STEEL SEAT SCREWS
- \* STAINLESS STEEL HANDLE SCREWS
- \* STAINLESS STEEL BRAIDED INLET HOSES

## SYSTEM LIMITS

- \* TEMP: 40°F MIN. TO 140°F MAX.
- \* PRESSURE: 200 PSI MAX. STATIC
- \* 2.20 GPM AT 80 PSI

## SHIPPING WEIGHT

\* 4.75 LBS



FISHER MANUFACTURING COMPANY TOLL FREE: 800-421-6162 - FAX: 800-832-8238 information@fisher-mfg.com - www.fisher-mfg.com